

Circuit 1.0 Bowl





Fitting type: Inset

Sink handing: Not handed

Finish style: Satin

- Min. base unit (mm): 500
- Packaged size L x W x D: $950 \times 530 \times 180$ mm
- Supplied boxed or sleeved: Boxed
- Boxed weight: 3.28 kg
- Sink only weight: 1.73 kg

- Durable 304 stainless steel construction throughout
- Supplied with all parts required
- Easy clean bowl curves
- Practical basket waste supplied
- Compact sink designed to complement smaller kitchens

Included parts:



1 x AX1005R (m) 90mm (1.5") Basic manual basket strainer waste - short bolt - Multi ray



1 x AX1006 (m) Rectangular overflow pipework



1 x AX1014 (m) 35mm tap hole cover plate - brushed steel



1 x AX1057 (m) factory fitted rim worktop seal



1 x AX1054 (m) Inset stainless steel fixing clips x 8



1 x AX4016 (m) Fitting & care instructions & data sheet - st/st inset

Recommended accessories:



Tap stabilising bracket

All accessories can be purchased directly from www.abode-shop.co.uk or phone 01226 283434

Materials & workmanship warranty summary:

- Sink materials & workmanship 10 years.
- Waste kits 1 year.
- Connecting pipework 1 year.

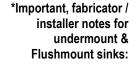
Care instructions summary:

- Clean the products regularly using soapy water and a non-abrasive cloth, regular cleaning will prevent the build-up of lime scale and dirt.
- Avoid contact with corrosive or abrasive substances.
- After cleaning rinse thoroughly with clean water then dry.
- For more detail see supplied booklet or www.abodedesigns.co.uk

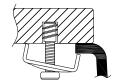








The cut out size indicated is aligned with outside edge of the bowl top radius (similar to the example below).



You should confirm with your client if the worksurface cutout is to be cut flush, inside or outside this suggested perimeter shape & size.

If you create the cutout smaller or larger than the indicated size then the fit of the accessories may be affected and should be physically checked.

General:

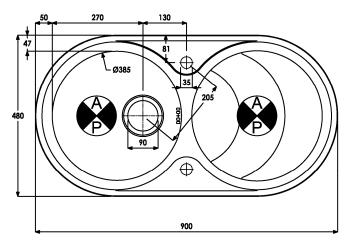
All details are provided in good faith but do not include the tolerances of the material or manufacturing process.

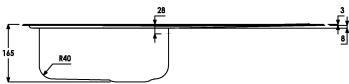
We request that a test cutout is made in scrap timber and checked against the actual sink to be installed before committing to cutting the final worksurface.

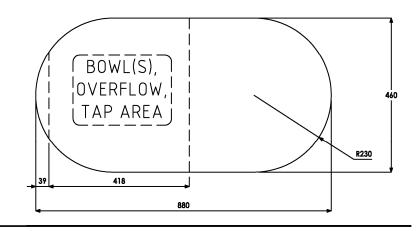
Abode can not accept liability for problems or costs incurred by failure to follow this request.

Note: the dimensions on ceramic fireclay products are subject to wider tolerances due to the nature of this natural material and the firing process.

> CAD cutout files can be downloaded from www.abodedesigns.co.uk







Adittional notes:

Overall product size: 900 x 480 x 170, corner radius 240 mm

Taphole(s) detail: 2 x Ø 35mm, precut Wastehole(s) detail (mm): 90 / N/A / N/A

Min. base unit (mm) (refers to space required for bowl, tap and overflow only): fits 500 carcass

Min. Recessed fitting width (mm): required (bowl(s), tap and overflow: 418

*Worktop cut out size (mm): 880 x 460, corner radius 230, for .DXF cut files please see our webiste

Min. & Max worktop depth or clip depth reach range (mm): 26 - 40 Fitting temple supplied? No, use cut out instructions as supplied

Dishwasher under drainer? Distance from top of worktop to underside of the drainer 8 mm

Bowl details: (sizes in mm unless specified otherwise)

Bowl 1 (typically main bowl): Bowl 1 size L x W x D (mm): 385 x 385 x 165

Bowl 1 construction: Pressed, 0.60 mm Bowl 1 floor radius (mm): 40

Bowl 1 Wastehole diameter (mm): 90

Bowl 1 overflow: Slotted, std equal pattern Bowl 1 texture: Brushed stainless

Bowl 1 apx. volume (litres): 13.50

Bowl 2 (typically $\frac{1}{2}$ or $\frac{3}{4}$ bowl):

Bowl 2 size L x W x D (mm): $N/A \times N/A \times N/A$

Bowl 2 construction: N/A, N/A mm Bowl 2 floor radius (mm): N/A

Bowl 2 Wastehole diameter (mm): N/A

Bowl 2 overflow: N/A Bowl 2 texture: N/A

Bowl 2 apx. volume (litres): N/A

Bowl 3:

Bowl 3 size L x W x D (mm): $N/A \times N/A \times N/A$

Bowl 3 construction: N/A, N/A mm Bowl 3 floor radius (mm): N/A

Bowl 3 Wastehole diameter (mm): N/A

Bowl 3 overflow: N/A Bowl 3 texture: N/A

Bowl 3 apx. volume (litres): N/A

